ONICRO-X 2023 AGM CEO PRESENTATION

Kingsley Hall Chief Executive Officer



MPORTANT NOTICE

SCOPE & LIMITATIONS

This Presentation has been prepared by Micro-X Limited (Micro-X or the Company) (ASX.MX1). The Presentation is a summary only and does not contain all the information about the Company's assets and liabilities, financial position and performance, profits and losses and prospects. This material in this Presentation may be supplemented with an oral presentation and/or other more detailed documents and should not be taken out of context. Although the information contained herein is based upon generally available information and has been obtained from third-party sources believed to be reliable, the Company does not guarantee its accuracy, and such information may be incomplete or condensed. The Company also refers to its filings made with the ASX Limited and the Australian Securities & Investments Commission.

FORWARD LOOKING INFORMATION

This Presentation contains forward looking and other subjective information. Such expectations, estimates, projections and in formation are not a guarantee of future performance and involve unknown risks and uncertainties. Actual results and developments will almost certainly differ from those expressed or implied and recipients of this Presentation should make their own assessment of the expectations, estimates, projections and the relevant assumptions and calculations upon which the opinions, estimates and projections are based. No representation or warranty, express or implied, is given as to the accuracy or completeness of the information or opinions contained in this Presentation and no liability whatsoever is accepted by the Company, or its directors, members, officers, employees, agents or advisers for any use or, or reliance placed upon, such information or opinions.

NOT AN OFFER FOR SECURITIES

This Presentation is not a prospectus, product disclosure statement or other offering document under Australian law (and will not be lodged with ASIC) or any other law. This Presentation does not constitute an offer, invitation, solicitation or recommendation with respect to the purchase or sale of any shares nor does it constitute financial product or investment advice nor take into account your investment objectives, taxation situation, financial situation or needs. An investor must not act on the basis of any matter contained in this Presentation but must make its own assessment of the Company and conduct its own investigations and analysis. Before making an investment in the Company, a prospective investor should consider whether such an investment is appropriate to their particular investment objectives and financial situation and seek appropriate advice, including legal, taxation and financial advice appropriate to their jurisdiction and circumstances.

UNITED STATES

The Company's securities have not been and will not be registered under the U.S. Securities Act of 1933, as amended (the Securities Act), or under the securities laws of any state or other jurisdiction of the United States. Accordingly, the Company's securities may not be offered or sold, directly or indirectly, within the United States or to, or for the account of benefit of, U.S. Persons (as defined in Regulation S under the Securities Act as amended). This Presentation may not be distributed within the United States or to any person in the United States

OTHER JURISDICTIONS

This Presentation may only be accessed in other jurisdictions where it is legal to do so.



CREATING REVOLUTIONARY IMAGING TO BETTER LIVES

Commercialisation I Technology I People



THE FUTURE OF X-RAY

Smaller, lighter, reliable Г T.

MICRO-X

Same platform, multiple applications

Micro-X proprietary Nano Electronic (NEX) Technology

- carbon nanotube emitter made of millions of nanotubes emitting digitally controlled electrons

- generates high quality x-ray images

- increases portability and is more energy efficient.

Reliable and robust

Very fast pulse control

Lighter

No heat

Smaller

Long life



2kg

0.5kg

FOUR INNOVATIVE PRODUCTS

Each product drives a different utilisation of Micro-X's world leading technology

Mobile Digital Radiology

Lightweight and ultra-mobile x-ray systems delivering high quality images in any treatment area – hospital, out of hospital & humanitarian uses

Argus X-ray Camera

World first high-definition bomb imaging without a separate detector – enables remote / stand-off use, keeping an operator away from the threat



Checkpoints & Baggage Scanner

Baggage scanner for security checks in a range of environments - Integrated airport checkpoint for passport, body and baggage scanning





Brain CT

Mobile CT unit enabling out of hospital stroke diagnosis - delivering diagnostic quality images from the ambulance



FY2023 HIGHLIGHTS

MICRO-X

Key development milestones achieved laying the foundation for future commercialisation

Leadership transition Strengthened commercial focus



\$15m revenues 个67%

\$3.8m product sales and \$11.2m in paid engineering services



\$15m strategic collaboration

Varex Imaging - world's largest x-ray tube manufacturer

\$21m contract extension

US Dept of Homeland Security for Airport Check-in to live testing



Reduced Cost base

\$2m annual savings - significant reduction in unfunded costs



Brain CT

Full scale stroke imager model presented at Parliament House.



Argus successful field tests

Images of two potential bomb threats viewed from 1,500 away



Argus First Customer Demo

Major bomb industry expo in U.S. with live demonstrations



Rover Plus military sales

Aust Defence Forces JP2060 Humanitarian use in Ukraine

2024 - RECENT PROGRESS

New leadership delivering on strategic objectives

MICRO-X

\$2.9m Q1 sales [FY23 \$3.8m]

More focused approach to customers and delivery into new segments – elite US sports

Aus Govt orders

\$1.5m for Ukraine military assistance package Delivery of units for Aust Defence Forces JP2060

CE Mark Certification

Rover & Rover Plus units receive CE Mark - now approved in all global markets

Inventory into cash

\$6m inventory being converted to cash



Argus pipeline

01

Multiple customer engagements and demonstrations to build interest and pipeline

Argus pre-market launch

United States customer trials underway Final stages of compliance testing





\$21m DHS contract ext.

US Dept of Homeland Security for Airport Check-in to live testing

Baggage Scanner prototype

First prototype delivered to US – testing commences

A\$0.5m Contract extension - threat detection testing and refinements

Brain CT



\$1.3m MRFF Critical Design Review milestone First images with proprietary mini tube

PRODUCT PORTFOLIO

Leveraging proprietary NEX Technology





MOBILE DR

MICRO-X

First product to market validating revolutionary technology

Distinct product advantages and range of uses

- \rightarrow Smaller, more mobile, full range of imaging applications
- ightarrow Meets hospital mobile imaging requirements and military needs
- \rightarrow Applications in elite sports and veterinary clinics

Multi-channel commercial strategy

- → Major Independent distributors in key US market
- ightarrow Growing number of dealers and distributors in Europe, EMEA, APAC
- \rightarrow Core imaging chain third party commercialisation

Access in key markets

- $\rightarrow\,$ US FDA certifications for Rover and Rover Plus support key distributors
- \rightarrow EMEA UK base and regional distributors CE Mark Certification received
- ightarrow Australia ARTG listed and distributor appointed

Demonstrated capability

- ightarrow Over 350 units in service in 35 countries
- ightarrow Rover Plus sold to Australian Defence Force deployable hospitals
- \rightarrow Multiple units in Ukraine actively supporting humanitarian needs



ARGUS X-RAY CAMERA

Saving lives by redefining bomb detection

Unique product advantages and range

- eq Stand-off detection of potential bomb threats or IEDs removes operator from threat
- \rightarrow One sided imaging enables imaging of otherwise inaccessible targets
- ⇒ Only robot deployable system to capture backscatter images remotely
- → self-contained Argus < 20kg with range 1,500m+</p>

Simple and scalable – award winning

- NEX x-ray tube high current and long duration
- → Proprietary backscatter x-ray imaging
- \rightarrow In-house manufactured oilless generator up to 160kV


Final steps to launch - customer demonstrations

- \rightarrow \$1.8b market 3,000 counter IED military units > 500 bomb squads
- ightarrow Customer demonstrations held in US and Australia
- ⇒ Nearing commercial launch with growing pipeline of marquee customers









ARGUS X-RAY CAMERA

Saving lives by redefining bomb detection

The video played at today's AGM will be available on the Company's website



CHECKPOINTS

MICRO-X

Next generation self-service security screening

Significant advantages for travellers + airports

- \rightarrow Faster Passenger screening in 30 seconds, 8 passengers screened simultaneously.
- → Safer Passenger, baggage, and Identification combined with AI to increase detection and reduce false alarms
- → Scalable Modular design is applicable to any airport and can extend past to include events, buildings, and other screening applications.
- \rightarrow Cost effective reduces number of officers per passenger.

\$28m DHS funding - live airport testing

- \rightarrow Checkpoint design accepted
- \rightarrow DHS \$28m contract to build and test 6 module lane checkpoint in US airport.
- → Baggage Scanner design accepted prototype completed.

Compelling value proposition

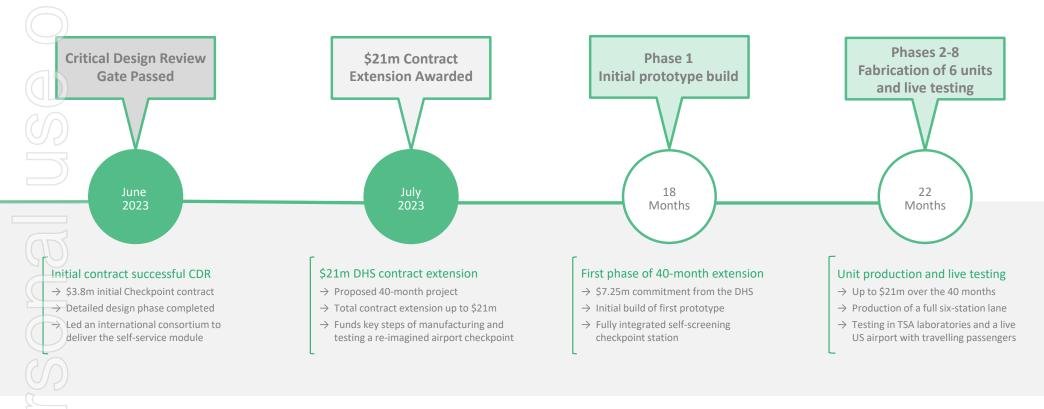
- \rightarrow TSA operates 2200 x-ray lanes across 440 airports in the US
- → TSA staffing costs US\$4bn annually
- \rightarrow Potential to save TSA US\$10bn over 10 years of operations
- → US\$24bn opportunity in global airports alone

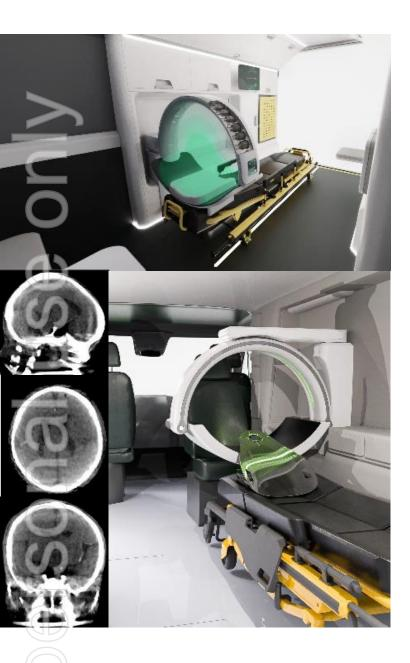


Illustrations provided by Monash University Design Health Collab Collection.

DHS CHECKPOINTS PROJECT

The DHS Checkpoints contract extension marks the next stage in full commercialisation





BRAIN CT

MICRO-X

Taking stroke diagnosis from the hospital to the ambulance

Saving lives with stroke diagnosis in any ambulance


- → Mobile 70kg unit suitable for all road and air ambulances
- → Accurate 8 second scan for 3D imaging down to 0.5ml blood
- → Enabler Life saving response time
- \rightarrow Economical improved patient outcomes reduces burden on healthcare system

\$8m funding pathway to regulatory approvals

- $\rightarrow\,$ A\$8m partnership with the Australian Stoke Alliance
- ightarrow Johns Hopkins Hospital and Fujifilm technical partners
- ightarrow Design and test images prove concept

Growing global awareness

- \rightarrow 13.5 million strokes a year, 65% of survivors experience major disability
- ightarrow Value proposition proven by current ultra large mobile stroke units
- \rightarrow MOUs with two European emergency services organisations



DRIVING COMMERCIAL SUCCESS

Building a business not just a technology

OUR STRATEGY

Creating a profitable business with our world class technology

Commercial skills - Commercially driven

Building commercial skills - prioritising commercial outcomes in all decision making. Building a business not just a technology

02 -----

Sweat the asset - Leverage our technology

Created significant value in our current unique technology – actively exploring ways to monetise this investment 03

Target larger and less competitive markets

Focusing on products in larger markets with limited competition – greater upside and margin opportunities

Create recurring revenue streams

New sales model to pivot from CAPEX only products – software, upgrades, servicing

Commercialise through effective partnerships

Reduce risk and cost by leveraging existing infrastructure of partners - capturing large addressable markets in Checkpoints and Brain CT

De-risk the business - Reduce the cost base

Scaling costs to match commercial progress. Minimising unfunded development expenditure

Micro-X Annual General Meeting 2023 | 16

MICRO-X

PARTNERS FOR GROWTH De-risking development and unlocking value from our Technology **Development Partner Development Partner Licensing Partner** Australian ... Stroke Alliance VAREX Checkpoints - \$28m funding Brain CT - \$8m funding Multibeam Emitters - \$15m Taking stroke diagnosis from the hospital Transform the passenger security Licence Micro-X's proprietary technology experience in US airports to the ambulance in multi-beam x-ray tubes New revenue from licensing core technology Licencing and selling imaging components technology - The Intel inside strategy

MICRO-X





Multiple applications

Validated

REVENUE TIMELINE

Commercialising four revenue generating product lines by 2026

				Revenue Timeline				
Division	Sector	Products	Commercial Status	2023	2024	2025	2026	Next major milestone
Mobile DR	Healthcare	Rover / Rover Plus	\$3.8m Revenue – FY23 FDA and TGA 350+ units sold to date	CE Mark Sales in Europe				Sales in Europe
Argus X-Ray Camera	Security & Defence	Argus	Customer trials Launching 2023	Completing development – transfer to manufacturing	First Sales			First sales Marquee organisations
Checkpoints	Security & Airports	Checkpoint Portal	Design accepted Up to \$28m DHS contract through to live testing	Checkpoint Portal Up to A\$21m Contract Extension –	Baggage Scanner – TSA lab testing Checkpoint Portal – TSA lab testing	First scanner sales Checkpoint Portal – Build 6 module lane	Live US Airport testing	Baggage scanner prototype Delivered to TSA for testing
Brain CT	Healthcare	Brain CT Scanner	Design Accepted \$8m MRFF funding through to regulatory approval	Brain images using prototype test bench	Imaging trials with ASA	Regulatory submission	Regulatory approval	Brain CT prototype Delivered to ASA for testing
							Micro-X Annua	al General Meeting 2023 18

MICRO-X




-

_

_

FINANCIALS &	SHAREHOLDERS	SHARE CAPITAL (28 November 2023)			
Cash	~A\$1.3m (30 September 2023) + \$7.2m received October 2023	Share price	\$0.12 per share		
Revenue	A\$15.0m (FY2023) +67%	Total shares on issue	518.1 million		
Institutions + Strategic Investors	Perennial (10.2%), Varex (9.9%), Acorn (8.8%), Thorney (5.1%)	Options & performance rights	28.6 million		
Board & related parties	5.0%	Market cap	A\$62.2m		
	Retail and HNW 52.2%	Institutional 42.8% Board 5.0% Micro-X Annual General	Meeting 2023 1 19		



SUMMARY Pioneers in carbon nanotube x-ray technology

Creating revolutionary imaging to better lives

- \rightarrow Pioneers in proprietary carbon nanotube X-ray technology Nano Electronic X-ray (NEX)
- ightarrow Innovative product portfolio spanning healthcare and security applications

Platform technology underpinned by development capabilities

- → Manufactured and sold over 350 Mobile Digital Radiology units FDA, CE Mark and TGA certifications
- ightarrow World leading engineering, design and software team track record of complex programmes

Vertically integrated design and production facility

- ightarrow R&D, production and corporate headquarters in Adelaide, South Australia
- \rightarrow Growing technical and software team in Seattle, USA

Partnerships to fund development and commercialisation

- → Industry Partnerships US Department of Homeland Security (\$28m) and Australian Stroke Alliance (\$8m)
- → Strategic Partnership Investment and licensing to Varex (\$15m) world's largest supplier of X-ray components

Growing revenue base and market opportunities

- ightarrow \$15m revenues in FY2023 realigned cost base and strategies to drive commercial outcomes
- \rightarrow Near term launch of Argus X-ray camera for global bomb disposal market
- → Airport check point and scanner products funded through live airport trials within 36 months