MICRO-X

INVESTOR PRESENTATION

Relentless pursuit of commercial outcomes

Bell Potter Healthcare Conference

14 - 16 November 2023



IMPORTANT NOTICE

SCOPE & LIMITATIONS

This Presentation has been prepared by Micro-X Limited (Micro-X or the Company) (ASX.MX1). The Presentation is a summary only and does not contain all the information about the Company's assets and liabilities, financial position and performance, profits and losses and prospects. This material in this Presentation may be supplemented with an oral presentation and/or other more detailed documents and should not be taken out of context. Although the information contained herein is based upon generally available information and has been obtained from third-party sources believed to be reliable, the Company does not guarantee its accuracy, and such information may be incomplete or condensed. The Company also refers to its filings made with the ASX Limited and the Australian Securities & Investments Commission.

FORWARD LOOKING INFORMATION

This Presentation contains forward looking and other subjective information. Such expectations, estimates, projections and in formation are not a guarantee of future performance and involve unknown risks and uncertainties. Actual results and developments will almost certainly differ from those expressed or implied and recipients of this Presentation should make their own assessment of the expectations, estimates, projections and the relevant assumptions and calculations upon which the opinions, estimates and projections are based. No representation or warranty, express or implied, is given as to the accuracy or completeness of the information or opinions contained in this Presentation and no liability whatsoever is accepted by the Company, or its directors, members, officers, employees, agents or advisers for any use or, or reliance placed upon, such information or opinions.

NOT AN OFFER FOR SECURITIES

This Presentation is not a prospectus, product disclosure statement or other offering document under Australian law (and will not be lodged with ASIC) or any other law. This Presentation does not constitute an offer, invitation, solicitation or recommendation with respect to the purchase or sale of any shares nor does it constitute financial product or investment advice nor take into account your investment objectives, taxation situation, financial situation or needs. An investor must not act on the basis of any matter contained in this Presentation but must make its own assessment of the Company and conduct its own investigations and analysis. Before making an investment in the Company, a prospective investor should consider whether such an investment is appropriate to their particular investment objectives and financial situation and seek appropriate advice, including legal, taxation and financial advice appropriate to their jurisdiction and circumstances.

UNITED STATES

The Company's securities have not been and will not be registered under the U.S. Securities Act of 1933, as amended (the Securities Act), or under the securities laws of any state or other jurisdiction of the United States. Accordingly, the Company's securities may not be offered or sold, directly or indirectly, within the United States or to, or for the account of benefit of, U.S. Persons (as defined in Regulation S under the Securities Act as amended). This Presentation may not be distributed within the United States or to any person in the United States

OTHER JURISDICTIONS

This Presentation may only be accessed in other jurisdictions where it is legal to do so.



CREATING REVOLUTIONARY IMAGING TO BETTER LIVES

Commercialisation I Technology I People





THE FUTURE OF X-RAY

MICRO-X

Smaller, lighter, reliable



Lighter



No heat



Fast pulse



Smaller



Long life



Reliable and robust



Micro-X Proprietary CNT technology

- carbon nanotube emitter made of millions of nanotubes emitting digitally controlled electrons
- generate high quality x-ray images

Nano Electronic X-ray Technology increases portability and is more energy efficient.

FOUR INNOVATIVE PRODUCTS



Each product drives a different utilisation of Micro-X's world leading technology

Mobile Digital Radiology

Lightweight and ultra-mobile x-ray systems delivering high quality images in any treatment area – hospital, out of hospital & humanitarian uses



Argus X-ray Camera

World first high-definition bomb imaging without a separate detector – enables remote / stand-off use, keeping an operator away from the threat



Checkpoints & Baggage Scanner

Baggage scanner for security checks in a range of environments

- Integrated airport checkpoint for

passport, body and baggage scanning



Brain CT

Mobile CT unit enabling out of hospital stroke diagnosis - delivering diagnostic quality images from the ambulance



OUR STRATEGY



Creating a profitable business with our world class technology

Commercial skills

- Commercially driven

Building commercial skills - prioritising commercial outcomes in all decision making. Building a business not just a technology



New sales model to pivot from CAPEX only products – software, upgrades, servicing

Sweat the asset

- Leverage our technology

Created significant value in our current unique technology – actively exploring ways to monetise this investment

Commercialise through effective partnerships

Reduce risk and cost by leveraging existing infrastructure of partners - capturing large addressable markets in Checkpoints and Brain CT

Target larger and less competitive markets

Focusing on products in larger markets with limited competition – greater upside and margin opportunities

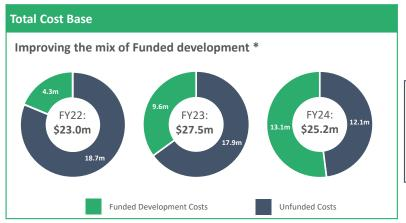
De-risk the business - Reduce the cost base

Scaling costs to match commercial progress. Minimising unfunded development expenditure

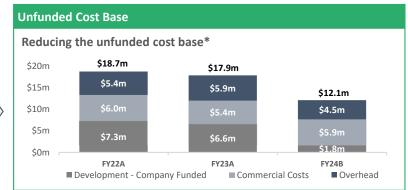
REDUCED & ALIGNED COST BASE



Reduction in unfunded activities and building new commercial partnerships







In Progress

\$6.0m

Mobile DR inventory - being realised into cash

Contracted

\$13.0m

FY24 Contracted Receipts - DHS, ASA Projects, Varex **

Complete

\$12.5m

Argus & High-Power Generator - limited ongoing development costs

Complete

\$2.0m

Cost base reduction - Mobile DR & Overheads

^{*} FY23 based on unaudited accounts. FY24 based on company budget

2024 - RECENT PROGRESS

New leadership delivering on strategic objectives







\$2.9m sales Q1 [FY23 \$3.8m]

More focused approach to customers and delivery into new segments – elite US sports



demonstrations to build interest and pipeline



Argus pipeline

Multiple customer engagements and



\$21m DHS contract ext.

US Dept of Homeland Security for Airport Check-in to live testing



Aus Govt orders

\$1.5m for Ukraine military assistance package Delivery of units for Aust Defence Forces JP2060



Argus pre-market launch

United States customer trials underway Final stages of compliance testing



Baggage Scanner prototype

Final stages of construction of first prototype for US Dept of Homeland Security



Brain CT

\$1.3m MRFF Critical Design Review milestone met – first images taken with mini tube



Inventory into cash


CE Mark Certification Rover & Rover Plus units receive CE Mark - now approved in all global markets

\$6m inventory being converted to cash

MICRO-X

PRODUCT PORTFOLIO

Leveraging proprietary NEX Technology







First product to market validating revolutionary technology

Distinct product advantages and range of uses

- → Smaller, more mobile, full range of imaging applications
- → Meets hospital mobile imaging requirements and military needs
- → Applications in elite sports and veterinary clinics

Multi-channel commercial strategy

- → Major Independent distributors in key US market
- → OEM partnership with Carestream global radiology company
- → Core imaging chain third party commercialisation

Access in key markets

- → US FDA certifications for Rover and Rover Plus support key distributors
- → EMEA UK base and regional distributors CE Mark Certification received
- → Australia ARTG listed and distributor appointed

Demonstrated capability

- → Over 350 units in service in 35 countries
- → Rover Plus sold to Australian Defence Force deployable hospitals
- → Multiple units in Ukraine actively supporting humanitarian needs



ARGUS X-RAY CAMERA

Saving lives by redefining bomb detection

Unique product advantages and range

- → Stand-off detection of potential bomb threats or IEDs removes operator from threat
- → One sided imaging enables imaging of otherwise inaccessible targets
- → Only robot deployable system to capture backscatter images remotely
- → self-contained Argus < 20kg with range 1,500m+

Simple and scalable – award winning

- → NEX x-ray tube high current and long duration
- → Proprietary backscatter x-ray imaging
- → In-house manufactured oilless generator up to 160kV

Final steps to launch - customer demonstrations

- → \$1.8b market 3,000 counter IED military units > 500 bomb squads
- → Customer demonstrations held in US and Australia
- → Nearing commercial launch with growing pipeline of marquee customers


1,500m+
Range of remote operation

US\$1.8b Addressable Market









■ ---- 232 mm ----- ®







CHECKPOINTS

Next generation self-service security screening

Significant advantages for travellers + airports

- → Faster Passenger screening in 30 seconds, 8 passengers screened simultaneously.
- → Safer Passenger, baggage, and Identification combined with AI to increase detection and reduce false alarms
- → Scalable Modular design is applicable to any airport and can extend past to include events, buildings, and other screening applications.
- → Cost effective reduces number of officers per passenger.

\$28m DHS funding - live airport testing

- → Checkpoint design accepted
- → DHS \$28m contract to build and test 6 module lane checkpoint in US airport.
- → Baggage Scanner design accepted prototype completed.

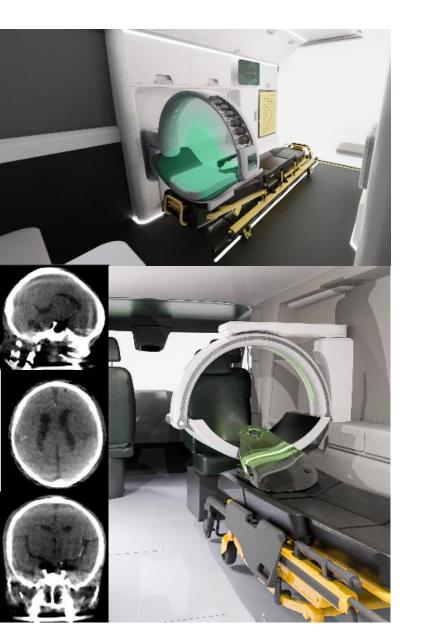
Compelling value proposition

- → TSA operates 2200 x-ray lanes across 440 airports in the US
- → TSA staffing costs US\$4bn annually
- → Potential to save TSA US\$10bn over 10 years of operations
- → US\$24bn opportunity in global airports alone



DHS Contract

& Extension





BRAIN CT

Taking stroke diagnosis from the hospital to the ambulance

Saving lives with stroke diagnosis in any ambulance


- → Mobile 70kg unit suitable for all road and air ambulances
- → Accurate 8 second scan for 3D imaging down to 2ml blood
- → Enabler Life saving response time
- → Economical improved patient outcomes reduces burden on healthcare system

\$8m funding pathway to regulatory approvals

- → A\$8m partnership with the Australian Stoke Alliance
- → Johns Hopkins Hospital and Fujifilm technical partners
- → Design and test images prove concept

Growing global awareness

- → 13.5 million strokes a year, 65% of survivors experience major disability
- → Value proposition proven by current ultra large mobile stroke units
- → MOUs with two European emergency services organisations



MICRO-X

DRIVING COMMERCIAL SUCCESS

Building a business not just a technology

REVENUE TIMELINE



Commercialising four revenue generating product lines by 2026

| | | | | Revenue Timeline | | | | |
|-----------------------|------------------------|-----------------------------------|--|---|--|--|-------------------------|---|
| Division | Sector | Products | Commercial Status | 2023 | 2024 | 2025 | 2026 | Next major milestone |
| Mobile DR | Healthcare | Rover / Rover Plus | \$3.8m Revenue – FY23 FDA and TGA 350+ units sold to date | CE Mark Sales in Europe | | | | Sales in Europe |
| Argus X-Ray Camera | Security & Defence | Argus | Customer trials Launching 2023 | Completing development – transfer to manufacturing | First Sales | | | First sales Marquee organisations |
| Checkpoints | Security & Airports | Checkpoint Portal Baggage Scanner | Design accepted Up to \$28m DHS contract through to live testing | Checkpoint Portal Up to A\$21m Contract Extension – | Baggage Scanner – TSA lab testing Checkpoint Portal – TSA lab testing | First scanner sales Checkpoint Portal — Build 6 module lane | Live US Airport testing | Baggage scanner prototype Delivered to TSA for testing |
| Brain CT | Healthcare | Brain CT Scanner | Design Accepted \$8m MRFF funding through to regulatory approval | Brain images using prototype test bench | Imaging trials with ASA | Regulatory submission | Regulatory approval | Brain CT prototype Delivered to ASA for testing |

PARTNERS FOR GROWTH

De-risking development and unlocking value from our Technology

Development Partner

Development Partner

Licensing Partner



Checkpoints - \$28m funding

Transform the passenger security experience in US airports



Brain CT - \$8m funding

Taking stroke diagnosis from the hospital to the ambulance



Multibeam Emitters - \$15m

Licence Micro-X's proprietary technology in multi-beam x-ray tubes



Licensing technology New revenue from licensing core technology and selling imaging components - The Intel inside strategy









EXPERIENCED LEADERSHIP

Commercially focused to accelerate growth



Kingsley Hall - Chief Executive 25+ years exp in senior operational and finance roles



David Knox - Non-Exec Chair Chair Snowy Hydro, former CEO Santos (ASX Top 20)



Anthony Skeats - COO 25+ years exp R&D, Program and Engineering management in high technology products



Brian Gonzales, PhD – CEO Americas Recognised industry leader in x-ray physics, CNT technology and x-ray imaging

MICRO-X



Ilona Meyer, Non Exec General Counsel Nuix, former Boehringer Ingelheim, Resmed, Medtronic



Jim McDowell, Non Exec Defence Deputy Sec, former CEO Nova Systems, CEO Dept Premier & Cabinet SA



Peter Rowland, Non Exec Founder Micro-X



Patrick O'Brien, Non Exec Former Director Macquarie Group, McKinsey and Minter Ellison



Andrew Hartmann, Non Exec Senior VP Varex Imaging, former Phillips, Carestream and Siemens

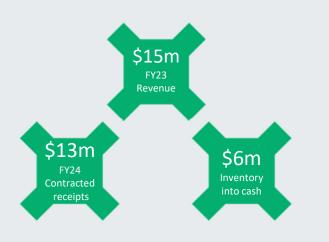


Alexander Gosling, AM, Non Exec Founding Director Invetech and strategy for Capstone



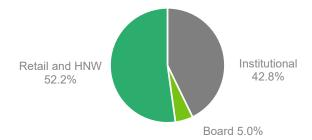
Committed cash inflows


- \$7.2m cash received in October
- \$8.9m committed Dec & March Quarters






| FINANCIALS & | SHAREHOLDERS | SHARE CAPITAL (1 November 2023) | | | |
|---------------------------------------|--|---------------------------------|------------------|--|--|
| Cash | ~A\$1.3m (30 September 2023) + \$7.2m received October 2023 | Share price | \$0.14 per share | | |
| Revenue | A\$15.0m (FY2023) +67 % | Total shares on issue | 518.1 million | | |
| Institutions + Strategic Investors | Perennial (10.2%), Varex (9.9%), Acorn (8.8%), Thorney (5.1%) | Options & performance rights | 28.6 million | | |
| Board & related parties | 5.0% | Market cap | A\$72.5m | | |







Pioneers in carbon nanotube x-ray technology

Creating revolutionary imaging to better lives

- → Pioneers in proprietary carbon nanotube X-ray technology Nano Electronic X-ray (NEX)
- → Innovative product portfolio spanning healthcare and security applications

Platform technology underpinned by development capabilities

- → Manufactured and sold over 350 Mobile Digital Radiology units FDA and TGA certifications
- → World leading engineering, design and software team track record of complex programmes

Vertically integrated design and production facility

- → R&D, production and corporate headquarters in Adelaide, South Australia
- → Growing technical and software team in Seattle, USA

Partnerships to fund development and commercialisation

- → Industry Partnerships US Department of Homeland Security (\$28m) and Australian Stroke Alliance (\$8m)
- → Strategic Partnership Investment and licensing to Varex (\$15m) world's largest supplier of X-ray components

Growing revenue base and market opportunities

- → \$15m revenues in FY2023 realigned cost base and strategies to drive commercial outcomes
- → Near term launch of Argus X-ray camera for global bomb disposal market
- → Airport check-in and scanner products funded through live airport trials within 36 months



ACN 153 273 735 / ASX: MX1

THANK YOU

